

WGC 1

Wall-mount controller for Digiline



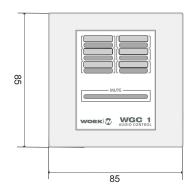
WGC 1 controller is an useful solution for many applications, because this device it's designed to control equipments with GPI interface. It means **WGC 1** is a group of switches with the final purpose of switching on/of different contacts by pressing its corresponding button.

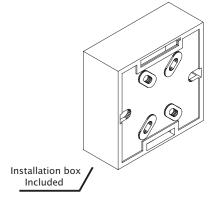
It is delivered together with a set of stickers where the final user will be able to write down the corresponding function for each button previously selected by him.

To use **WGC 1** with **Digiline series** is very simple, useful and economical, because with a simple configuration of the **WORKCAD Designer** you can program any action or set of actions, that Digiline will be able to carry out by pressing the **WGC 1** assigned button. For example; all MUTE channels, a volume FADE, to turn up the volume with one button and turn it down with the other, to change the audio source configuration for an only output, and an endless number of possibilities. Besides, **WGC 1** is not only compatible with Digiline, but also with any other GPI compatible control device.

Dimensions

Units in mm.






VOLUME ▲	▼ VOLUME
PRESET ▲	▼ PRESET
PRESET 3	PRESET 4
PRESET 7	PRESET 8
SOURCE ▲	SOURCE ▼
PRESET 1	PRESET 2
PRESET 5	PRESET 6
PRESET 9	PRESET 10

Stickers set (included)

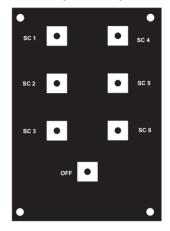


Views & Connections

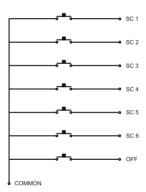
Terminal Block (Rear view)



Pushbuttons (Frontal view)



Connection diagram



Digiline MMX incorporates 12 GPI for external control functions (4 GPI Digiline 8). For control by WGC 1, make the direct connection between the terminal blocks. The functions created with WORKCAD Designer and applied to different GPI can be launched from each button in WGC 1.

